

www.ijprems.com editor@ijprems.com

INTERNATIONAL JOURNAL OF PROGRESSIVE **RESEARCH IN ENGINEERING MANAGEMENT AND SCIENCE (IJPREMS)**

Vol. 02, Issue 08, August 2022, pp : 103-108

e-ISSN: 2583-1062 Impact **Factor:** 2.265

AN INNOVATIVE SOLUTION TOWARDS PRESENT DAY ENERGY **NEED OF SUGAR INDUSTRIES A CASE STUDY**

Mr. Navnath Madhavrao Ghogare¹, Ms. Shradha Bhanudas Pund²

^{1,2}Electrical Engineering, K.K.Wagh Polytechnic, Nashik, India.

ABSTRACT

An electricity generation from renewable energy sources is a need of time as fossil fuels are getting depleted day by day. So any renewable energy source is the best alternative energy source. The demand for electricity is also high because of a great industrialization, urbanization and civilisation. So there is a gap between supply and demand. Existing power stations cannot fill this gap, also use of fuels for the generation of electricity is not good from an environmental point of view. The great solution to this problem is maximum use of renewable energy sources for the generation of electricity.

Using waste to produce electricity can be the main source of energy in the future. Innovative technology recently emerged, driven by new global interest in renewable energy, with very low CO2 emissions, making waste-to-energy sources of clean energy. Sugar cane is generally considered as one of the most significant and efficient sources of biomass for bio-busa (ethanol) production. Sugar cane offers alternative food production, such as feed, fiber and energy, especially the generation of electricity and ethanol. Considering the expectation of the increase in oil prices, the significant potential for the expansion of global sugar cane production because ethanol raw materials have produced an increase in global focus on sugar and ethanol as an internationally traded commodity. This bioenergy can be used for different applications or we can provide supply with this in the sugar industry itself for different processes.

Keywords: Bioenergy, Sugarcane.

1. INTRODUCTION

A sugarcane mill can produce ethanol (biofuel), sugar (food), and bio wastes to heat and power (bioenergy). In sugar Industry About 50% of the bagasse will be saved in sugarcane crushing creates bagas and juice and by the use of that it is easily convertible to paper industry and cardboard industry, also it is possible to generate electrical power by the use of the same. This invention relates to a process for treatment of sugar factory and distillery effluents. In this process substantial quantity of biogas and fertilizer produced which is very useful for sugar factory and agriculture area surrounding it. In Maharashtra, about hundred distilleries and sugar cane industry combinable operated round the year. This project gives some main benefits to the sugar industries and distillery.

The requirement of input in this project is waste materials of sugar factory so that pollution around the sugar industry is reduced to about 90%. Sugar industry can satisfy their own energy (fuel, electricity) requirement. Each sugar industry will be able to save half quantity of bagasse. (Pulp produced after squeezing sugarcane) which having high market value as it can be used as the raw material for paper industry. Each sugar industry will be able to satisfy fertilizer requirement within the area by means of outcome of the plant i.e. Slurry/sludge. Also this organic fertilizer ultimately results in saving of chemical fertilizer which improves soil quality.

Sugar Process Description And Steam Demand Reduction

The sugar production from sugar cane is done basically by several steps shown in Figure 1:

- Extraction of the raw juice and separation of the bagasse. •
- Clarification of the raw juice with juice heating and addition of chemical reactants.
- Evaporation of the water content in the clarified juice for its concentration. •
- Treatment of the syrup produced in the evaporation.
- Boiling, Crystallization and Centrifugation where the crystal sugar and the molasses are obtained.
- Drying of the crystal sugar •



INTERNATIONAL JOURNAL OF PROGRESSIVE RESEARCH IN ENGINEERING MANAGEMENT AND SCIENCE (IJPREMS)

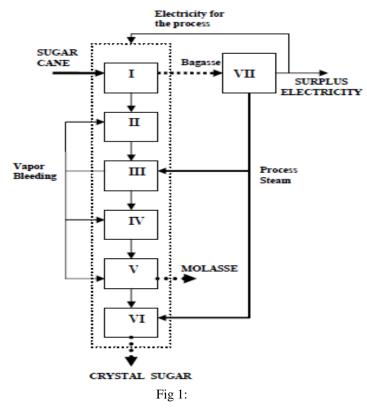
2583-1062 Impact

e-ISSN:

www.ijprems.com editor@ijprems.com

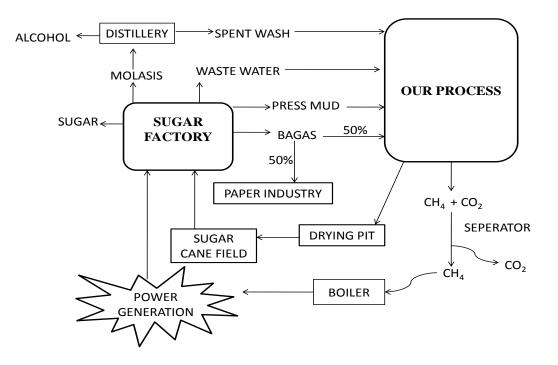
Vol. 02, Issue 08, August 2022, pp : 103-108

Impact Factor : 2.265



2. METHODOLOGY

Our Process:





This process takes only 50% of bagas for treatment of Sugar factory waste water, Spent Wash and Distillery Sludge and Press Mud which is used to fulfill energy requirement. By mixing bagas in the effluents the organic loading is increased upto70% to75% get sufficient amount of bio-gas. This process is mainly based on the principle of anaerobic digestion in mesophellic range (300 c to 400 c) the problems normally arising in conventional digestion process are solved by designing this system in such a way that no extra energy is required and will get high percentage of methane (55% to 80%) in the final bio- gas mixture.



www.ijprems.com editor@ijprems.com 2583-1062 Impact Factor : 2.265

e-ISSN:

Vol. 02, Issue 08, August 2022, pp : 103-108

Steaming:

The above mixture is taken for steaming (like pressure cooker or using boiler steam) by steaming above organic matter the hard lignin bonds becomes weak they can be digested easily by anaerobic bacteria which produces methane CH4 and Carbon dioxide CO2. It reduces time of digestion.

The above process by Steaming reduced digestion time up to three to four weeks.

Mixing and Maintaining PH:

The factory and distillery effluents are mixed in following proportion with starter:

- a) 1m3 of spent wash along with distillery sludge.
- b) 0.5 to 0.7 metric tons of bagas.
- c) 1 to 1.5 m3 of factory waste water.
- d) 0.1 to 1.2 metric tonne of press mud
- e) Starter (Initial or regular 0.5 to 0.8 m3)

This elevates the pH of mixture (4.50 to 5.50) after the spent wash is having pH 4.5 to 5.5 to this press mud, factory water is added it will adjust the proper organic loading (about 15 to 22 % due to this pH value of the mixture is increased to 6.This press – mud and factory waste water is added to the mixture. The press mud and waste water will adjust the proper organic loading (about 15 to 22%) due to this the pH value of the mixture is pushed well about 6.00 After this starter is added so that pH reaches the value of greater than 6.50. At this pH value the digestion of mixture is possible.

When mixing process is completed bacterial culture is added to this mixture to start the anaerobic digestion. This culture is called starter.

Following are the main problems which are coming usually in conventional or the different methods of digestion are eliminated in this process.

Temperature:

As an anaerobic fermentation is slightly exothermic, it maintains whole process in mesophellic temperature range (30 $^{\circ}$ C to 40 $^{\circ}$ C).

Breaking of Scum:

Initially, feed is not separate as slurry sludge and scum in digestion D-1 and D-2. As acid formation continues complex organic matters are breaking into simpler acids. Also gas bubbles form at bottom of digester which comes at top slowly the bubbles dimension increases it also agitates the mixture. As the height of digester up to 10m.

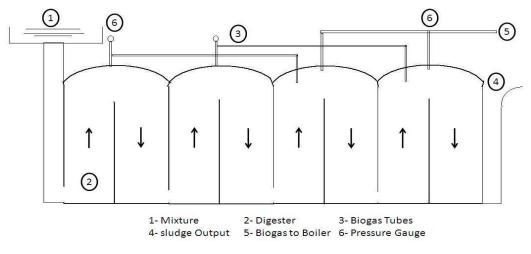
Agitation

a. The mixture is shifted upwards & downwards inside the digester batteries in fig. 3 with the speed of 10 cm/hr (2.5m/day)

b. The gas bubbles formed at the bottom of digester comes up with the increase in dimension.

Collection of Bio-Gas:

The gas produced in the digester batteries comes after repetitive blowing in the digester D-3 & D-4 (Fig.3). The outlet of D-3 & D-4 is connected to the main gas pipeline as shown in fig.3. Due to self gas pressure in digester D-3 & D-4, it flows towards the boiler.





www.ijprems.com editor@ijprems.com

e-ISSN:

Highlights of the System:

1. Due to design of digesters battery & mixing chamber the effluents travel forward using gravity & pressure created by generating bio-gas. Hence no pumps etc. Are required to operate the system. Only power required is at mixing stage which is less than 1% of the total energy generated.

2. This process treats the sugar factory & distillery effluents (i.e. spent wash, factory waste water, press mud etc.) Completely. Hence, pollution caused by these effluents in the surrounding areas is stopped 90%. The problems arising due to seepage of these effluents in nearby water stream & ground are 90% stopped.

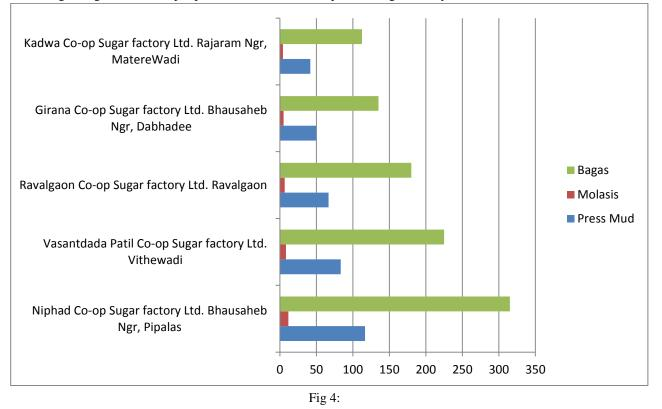
3. CASE STUDY

- The press mud is obtained from the sugarcane about to 3.00 to 3.50 % per day of crushing capacity of this industry.
- Also the molasses is obtain about 0.35 to 0.45 % per day of Crushing capacity of sugar industry
- And bagas is most important things in our process, which is obtain about 8.00 to 10.00 % per day of crushing capacity of sugar industry.

Sr. No.	Name of Sugar Factory	Crushing Capacity (Tonne)	Press Mud (Avg 3.33%)	Molasses (Avg 0.33%)	Bagas (Avg 9%)
1	Niphad Co-op Sugar factory Ltd. Bhausaheb Nagar, Pimpalas	3500	116.55	11.55	315
2	Vasantdada Patil Co-op Sugar factory Ltd. Vithewadi	2500	83.25	8.25	225
3	Ravalgaon Co-op Sugar factory Ltd. Ravalgaon	2000	66.6	6.6	180
4	Girana Co-op Sugar factory Ltd. Bhausaheb Nagar, Dabhadee	1500	49.95	4.95	135
5	Kadwa Co-op Sugar factory Ltd. Rajaram Nagar, MatereWadi	1250	41.625	4.125	112.5

Various Output of sugar industry is given in following chart:

Following data gives some output parameters of the above specified sugar factory.





INTERNATIONAL JOURNAL OF PROGRESSIVE RESEARCH IN ENGINEERING MANAGEMENT AND SCIENCE (IJPREMS)

2583-1062 Impact Factor : 2.265

e-ISSN:

www.ijprems.com editor@ijprems.com

Vol. 02, Issue 08, August 2022, pp : 103-108

The following data is given for 1200 Tons/ Day Sugarcane Crushing & 1500 Lit/Day Alcohol Distilling:									
	Sr. No.	Name of Effluent	Quantity Used per Day	Dry Solid %	Total Dry solid. Tones/day				
	1	Spent Wash	225000 liters (225)-m3	1.5%	3.37				
	2	Factory Waste Water	400 m3	0.75%	3				
	3	Press Mud	33 tones	70%	23 tones				
	4	Ba-gas	120 tones	12%	75 tones for our System75 tones for Paper Industry				
				Total	104.37 tones (Apx)				

4. CALCULATIONS

A. Total Volatile solids 50 % of Total dry Solids so 49 Tones of total volatile solids

B. Total organic volatile solids of 1 kg produced 0.70 m3 biogas.

49*103*0.70= 34.03 * 103 m3/day. (Approx)

C. Total Methane produce is= 64% of total biogas

= 34.03*103*0.64 = 21.77*103 m3/day

D. Methane recovery/ hr

(21.77/24)*103=0.9074*103 m3/hr

F. Energy Equivalent

1 m3 (CH4) = 10000 kcal of energy

0.9074*103*104 = 0.9074*107 k cal of energy

G. Total efficiency of furnace and boiler using bio-gas (CH4) is 50% k cal of energy

(0.9074*0.5)*107 = 0.4537*107 kcal

H. Energy Produced per Day in Watts

(0.4537*10000 /860)*103 =5.27*103kwhr

3 MW this is the requirement of the energy by 1200 tons sugar cane crushing plus 15000 liters alcohol producing industry.

Related Images





www.ijprems.com

editor@ijprems.com

INTERNATIONAL JOURNAL OF PROGRESSIVE RESEARCH IN ENGINEERING MANAGEMENT AND SCIENCE (IJPREMS)

2583-1062 Impact Factor : 2.265

e-ISSN:

Vol. 02, Issue 08, August 2022, pp : 103-108



5. CONCLUSION

- By producing biogas (Methane) we will get 1.5 times more energy than burning bagas in conventional type furnace and boilers.
- > We will get sufficient energy to light nearby village or colony of sugar industry.
- > We can refill propane gas cylinder with biogas which can be used for cooking purpose.
- > We can give the biogas supply to nearby commercial buildings, restaurant, canteen etc.
- > We can supply sufficient organic fertilizer to nearby farms of sugar industry.
- > Pollution decreases by about 90% (air, water, ground pollution).

6. REFERENCES

- [1] Sustainability of sugarcane for energy purposes ScienceDirect
- [2] Turning sugarcane waste into electricity Rural Marketing
- [3] Bioenergy Basics | Department of Energy
- [4] Bagasse an overview | ScienceDirect Topics